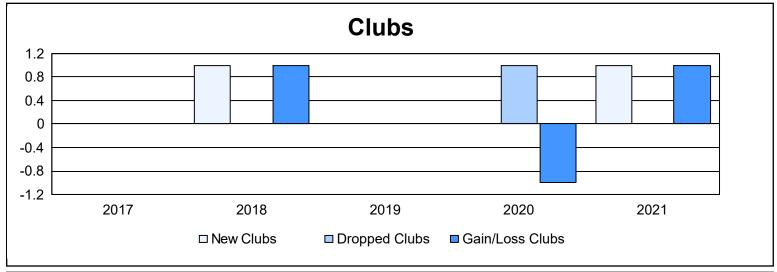
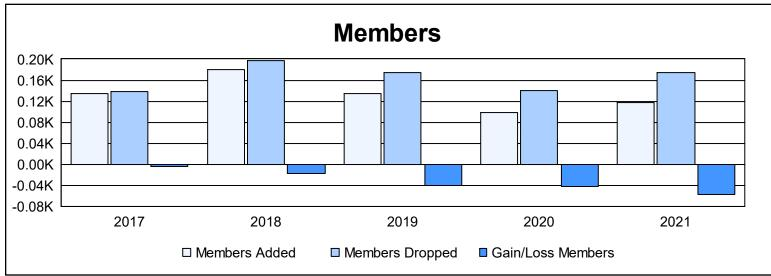
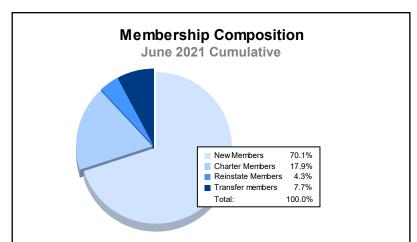
District 103 C

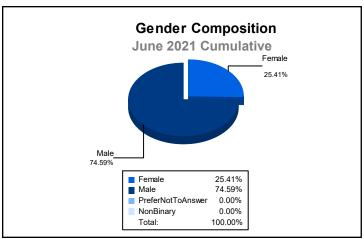
As of June 2021 Cumulative

Year	New Clubs	Dropped Clubs	Gain/ Loss Clubs	New Members	Charter Members	Reinstate Members	Transfer Members	Total Member Added	Total Members Dropped	Gain/ Loss Members
2016-2017	0	0	0	122	1	5	7	135	139	-4
2017-2018	1	0	1	139	20	7	14	180	198	-18
2018-2019	0	0	0	114	0	5	15	134	174	-40
2019-2020	0	1	-1	86	0	1	12	99	141	-42
2020-2021	1	0	1	82	21	5	9	117	175	-58
Average	0	0	0	109	8	5	11	133	165	-32









MBR0065 Page 2 of 2 10/7/2021 5:22:00AM